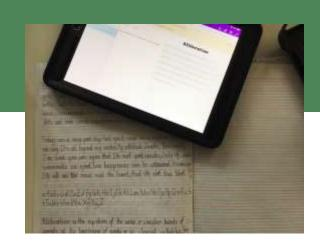


ELF Program 2024 Cohort

Preparing iPads for ELF

26th October 2023









Presentation Focus

How will your child use their iPad in the classroom and at home?

We aim to provide tips to help your child get the best out of the device, keeping them safe and you in control.



Topics of Discussion

Classroom Use

- How are iPads used in the middle school
- How are iPads used in the senior school

Apple ID

- Creating an Apple ID
- Family Sharing

iPad Management - School

- ELF iPad Policy and Student Agreement
- Classroom apps
- Internet use at school
- iPad Monitoring
- Housekeeping

iPad Management - Home

- iPads at Home Parent Guide
- Parent Checklist
- Communication and Routine Tips
- Parent Controls



Topics of Discussion

iPad Suppliers iPad Specifications **Ongoing Support** Who is Responsible? **FAQs**



Classroom Use



OneNote



Microsoft Office



Teams



Programs (incl. word,



excel and powerpoint)



Seesaw Seesaw



Apple Programs



(Pages, Keynote and



Number)





Sora (digital library)



Classroom Use: Examples from the Middle School




Weekly activities can be easily distributed to all students.

Ultimate Times Table Challenge

| Company | Co

Collaborative research projects within groups.



Distribution and monitoring of assessments.





Classroom Use: Examples from the Middle School



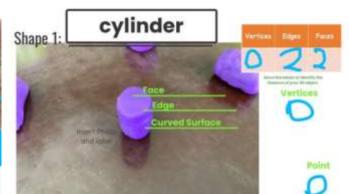
Safe space for group discussions.



Class information and notices
Homework
Spelling Lists



Before




3 Lines of symmetry



2 degrees of rotational symmetry

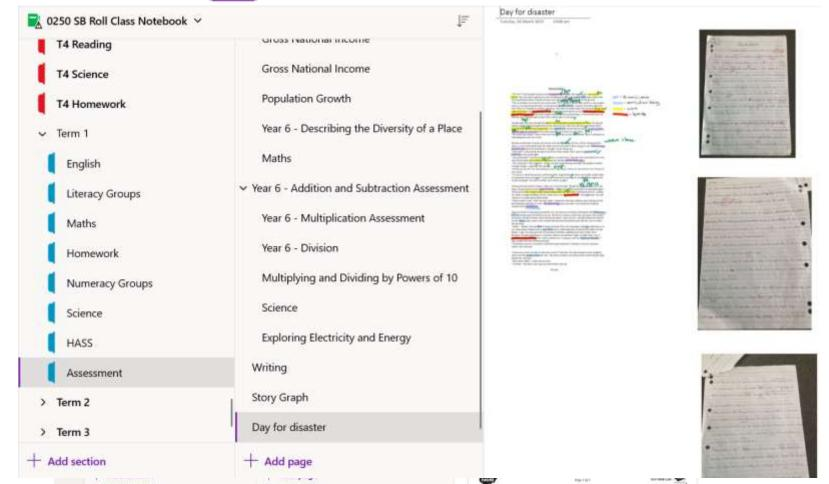
Seesaw





Classroom Use – Senior School








Classroom Use: Examples from the Senior School



Project Work on OneNote

Student photos removed for internet publication








Classroom Use: Examples from the Senior School

Presentations



Pic Collage





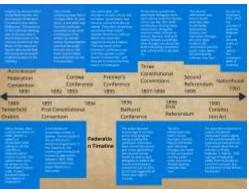






The National Museum of Federation







Classroom Use: Examples from the Senior School



Classroom Communication



Outlook

BICKERS, Aaron (abick19) 16/08 8:51 am

Women's World Cup update

Dear SB Students,

Not sure if you have been following the Women's World Cup recently but we're coming towards the end of the competition. Here is an update to keep you in the loop.

At the moment we have Spain (Olivia) into the finals and they will be playing the winner of tonight's game between Australia (Anastasia) and England (Mr B). Really important game for the Aussies and I really hope they go through to the finals.

← Reply

Be sure to watch tonight's game and support the Matilda's.

See less

BICKERS, Aaron (abick19) 6/06 1:00 pm IMPORTANTI

School Photos - Wednesday 7th June at 11:50am

Dear SB students.

School photos will be held tomorrow at 11:50am. Please make sure you are wearing your green school polo or checked shirt. Please **DO NOT** wear your sports house shirt or your senior shirt for the photo. Tomorrow is only the individual, sibling and class photos. We are no longer taking the senior leaders or captain group photos as these will be taken later in the year.

Thank you,

See less

Mr B

BICKERS, Aaron (abick19) 4/10 7:58 am **Term 4 Strings Timetable** Dear SB students. Please find attached the strings timetable for term 4. Thank you, Mr B See less 2023 Timetable Term 4 - FHSS STRINGS.pdf 0250 SB Roll Class > General



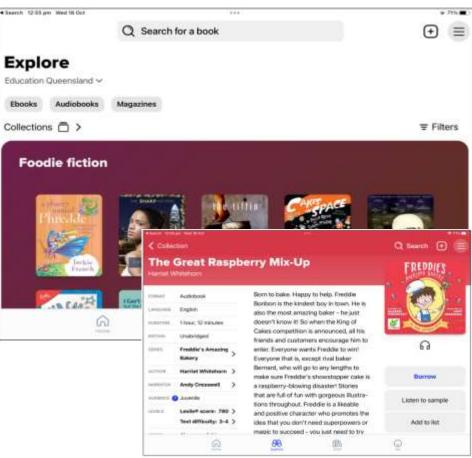
Classroom Use:

Examples from the Middle and Senior School



Reading Apps- Reading Eggs and Sora



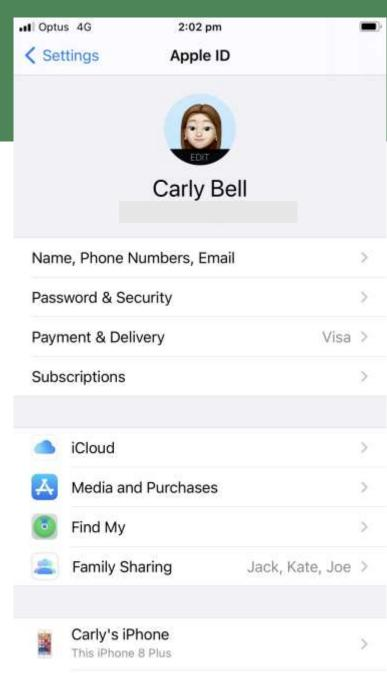




Apple ID Set Up

APPLE ID

- Apple ID is an authentication method used by Apple for iPhone, iPad, Mac and other Apple devices.
- Apple IDs contain user personal information and settings. When an Apple ID is used to log into an Apple device, the device will automatically use the settings associated with the Apple ID.

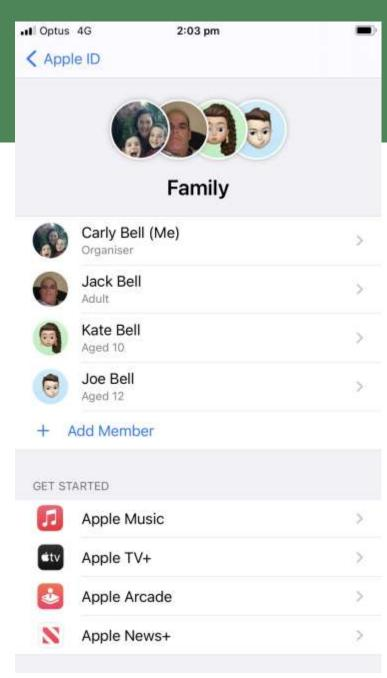




Apple ID Set Up


FAMILY SHARING

Family Sharing lets families of up to six people share purchases from iTunes and the App store. With this service enabled, one person can buy an app, and everyone else can install it, too, at no extra cost.





ELF iPad Policy



ELF Participation Agreement



RETURN TO SCHOOL COPY

Ferny Hills State School 2023 Student ELF Participation Agreement

General Use

- 1. I understand it is recommended that I bring my personal iPad to school each day.
- 2. I will ensure the IPad is charged at the beginning of each school day.
- 3. I will leave the iPad charger at home unless directed to bring it to school under special circumstances
- I will hold the iPad with two hands when carrying it and will walk with it at all times.
 I will ensure my iPad is kept in my school bag on my trip toffrom school.
- 6. I will keep food and drinks away from the iPad at school.
- 7. I will immediately report any accidents or breakages to my parents and teachers.
- 8. I understand that if damage to a device is
 - a through substantiated negligence of the school, the school will cover the cost of repair.
 - b through deliberate or careless actions of a student (owner or others), the costs of repair will be passed onto those involved and necessary behaviour consequences may apply.
 - through student negligence or refusal to comply with classroom direction regarding use of the iPad, parents of the student are to cover costs of the repair.

The decision around the responsibility for repair costs is at the discretion of the Principal

Content

- I will use the iPad only to support my school learning program whilst at Ferny Hills State School.
- I permit my teachers and parents to perform checks to monitor that I have not installed flegal/unsuitable software applications and content and to check the websites which I visit. I understand there will be consequences for inappropriate use including, but not limited to loss of orthribes of using the iPad for a period of time.
- I am responsible to ensure my IPad is backed up.

Safety and Security

- Whilst at school, I will only connect my Fad to Education Queensland's Managed Internet Service. I am not permitted to access 3G or 4G Internet at school.
- 2. Whilst at school, I will only go to websites that support my learning activities
- 3. I will only use my school email account for mail related to my learning.
- 4. I will be cyber safe and cyber smart when using the Internet.
- I will demonstrate etiquette when using my iPadiother equipment with regard to other people
- I will use my IPad lawfully and in accordance with the Appropriate Use/Behaviour of School Network guidelines regarding
 ethical use of equipment, technology, use of legal software, use of the Internet and the protection of personal data.
- I will use my iPad in accordance with the Student Code of Conduct for Ferny Hills State School.
- 8. I will only take photos and record sound video, when granted permission by my teacher
- The school name, crest or uniform will not be used in any way which would result in a negative impact for the school and its community. I will not post photos, audio or video of such.
- For securify reasons, I am not to share account names and passwords with anyone unless requested by Ferny Hills State School when servicing my iPad.
- I am responsible for the security and use of my Fad white at Ferny Hils State School. Pads will be stored in classrooms during break times.
- 12. I will not use iMessage, other messaging services or social media platforms at school.

I understand if the above conditions are not followed, I will not be granted the authorisation to use my Fad at Ferny Hills State School for a minimum period of one week. I understand that it I regularly breach the Student Participation Agreement, the authorisation to use my Fad at school would be removed for a longer period of time.

Name of student:	Student Signature:	—Date:			
Name of parent:	Parent Signature:	Date:			
Authorised at Ferny Hills State School by:					
Principal Name: Brad Geisel	Principal Signature	Date:			
Teacher Name:	Teacher Signature	Date:			



Other consent:

Consent Title	Purpose	When Signed	
Internet Access Agreement	Consent to use Internet and abide by school expectations of use.	Once, on enrolment	
Media Consent (partial consent possible)	Consent to use name, image, voice, student work in publications.	Once, on enrolment	
Online Services Consent (partial consent possible)	Consent to each website or app used in a year level in which data MAY be stored for the student.	On enrolment, and in change from Year 2 to 3.	



Yr 3 - 6 Apps for 2023 ELF Program



- Apps are to be downloaded at home. Refer to school website for app download links: Curriculum | eLearning | iPad Apps for ELF
- We recommend using Family Sharing through Apple. This enables 1 app to be shared on up to 6 family devices at any time.
- Standard Apple apps available on purchase of device will be used in the classroom, with the exception of iMessage, FaceTime and News. Please turn these off on the iPad
- *Yearly subscription paid to school to access Reading Eggs program. App is free download.





Podcast Audiobooks

Free



Dictionary Reference

Free



Sora Access to digital libraries

Free



iBrainstorm Graphic organisers

Free



Free



Stop Motion

Stop-motion animation



Keynote Presentation

Free



Numbers

Spreadsheet program

Free



Stikbot Studio Stop motion & green screen

Free



Tayasui Sketches School Drawing

Free



Reading Eggs Reading. comprehension & grammar

Free*



Notability

Free

Note taking & file management Coding

Sphero Edu

Free



Swifts Playground

Coding

Free



Free

Rock Stars

Times Table



Clips

Free

Create short multimedia presentations



ABC Me

Free

Reference



Free

Seesaw: The Learning Journal

Portfolio development



Microsoft Teams

Communication

Free



learn

Australian Government information

Free



Pic Collage EDU -optional Picture Collage Maker

\$1.99



Internet use at school:

Internet access is provided by the department's Managed Internet Service (MIS) and provides students with:

- Content-filtered internet access at school;
- Virus-filtered email.

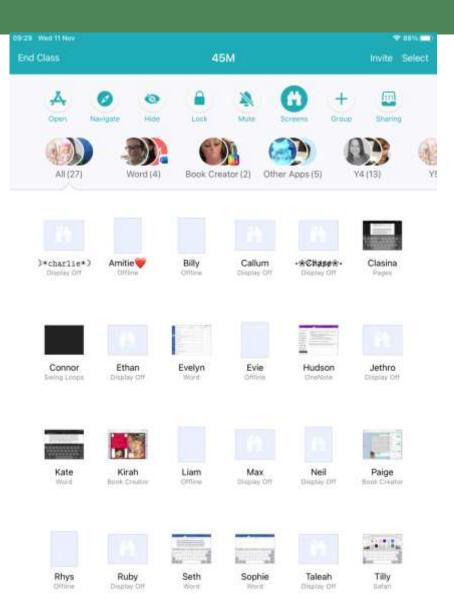
MIS will filter students' access to web pages which is controlled by the department and from a school level when appropriate.

Personal devices are set up to automatically connect to the MIS, as required of all devices (iPads, laptops, desktops) used by staff and students at school. In this environment access is blocked if users attempt to connect to prohibited sites.



iPad Monitoring:

- iPads are monitored by the classroom teacher using the Classroom app.
- The **Classroom app** provides screen monitoring in a flexible learning environment.






iPad Housekeeping Rules:

- iPads are collected on entering OSHC and returned on student's departure. Students are allocated 30 minutes towards the end of the day to complete homework tasks.
- iPads are not used before instruction time (8:50am) each morning or after school.
- iPads are kept in classrooms during break times.
- iPad, case and over-ear headphones must all be clearly labelled.





Supervision in the home

- Take time to talk and interact
- Set boundaries and adhere to them
- Remove distractions
- Set iPad restrictions appropriately
- Inspect iPads
- Internet Filtering at Home

Parent Controls on iPads through Screen Time

- Setting restrictions on app use, and times used
- Access to iTunes and App Store for purchasing music, movies or apps
- Specific iPad features which can be turned off
- Setting content ratings for music, movies, TV shows, books and apps
- Web content which can be restricted
- Restrictions to data and information sharing through iPad features
- Apple ID account, passcode and other settings



ELF Parent Checklist

ELF Program Parent Checklist



Preparing your child to bring his/her iPad to school

Discuss elements of the ELF Program Policy with your child and the expectations in the Student ELF Participation Agreement.
Sign and return the yellow 2023 Student ELF Participation Agreement by Friday 2 December 2022.
Ensure your child understands he/she is NOT to share his/her iPad with other students.
Ensure your child understands he/she is not to capture photo, video or audio unless advised to do so by a class teacher.
Ensure your child understands if the class teacher is away, the iPads will be locked away. Students must not negotiate otherwise with relief teachers.
Purchase a rugged protective cove r for your child's iPad and consider a tempered glass screen protector and water-resistant carry bag sleeve.
Encourage your child to transport his/her iPad in a different compartment of the school bag to his/her drink bottle.
Create an Apple ID for you and a Family Sharing account for your child if you don't already have one. We advise you NOT to tell your child this information. For support, see the <i>iPad Set Up</i> document included in the ELF Program folder.
Keep the Apple ID , Family Sharing and other passcode details in a safe place which can be quickly accessed.
Encourage your child not to change the passcode on the iPad (if used). Keep a copy of the passcode in an easily accessible place (e.g. on fridge door)
Clean out any unnecessary photos, videos, files or apps to provide maximise storage on the device.

Organise apps for home into a separate folder to minimise distractions at school.



Communication and Routine Tips

- Ask your child about their work on a regular basis.
- Consider charging and using the iPad in a central family area, not behind closed doors.
- Be firm regarding the use of the device setting up strict expectations now will set the scene for the way you continue.
- Consider carefully before loading games on the iPad.
 This makes it difficult to monitor work vs play.



Communication and Routine Tips continued...

- Student to close all apps and tabs on internet browsers before bringing the iPad to school.
- Students to charge the iPad at home.
- Ensure the device is signed in with student's full name and Family Sharing account for school.
- Clean up Photos app of unnecessary photos and video.







Parent Controls

The Apple website provides support to parents on restricting access on an iPad.

Use parental controls on your child's iPhone, iPad and iPod touch https://support.apple.com/en-au/HT201304

Prevent iTunes & Allow built-in Set Content & **Privacy Restrictions** App Store purchases apps and features Prevent explicit content Prevent web content Restrict Siri and content ratings web search Restrict Game Center Allow changes to Allow changes to privacy settings other settings and features



iPad Suppliers

New Gauge Digital

https://www.newgaugedigital.com.au/pages/byod-fhss-portal

Parent Code: FHSS2024





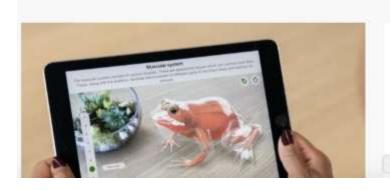
≡ CART

GUIDE

2. DEVICE

3. ACCESSORIES

4. YOUR DETAILS



What this package covers

⊗ An iPad of your choice

Screenshot Jur choice of accessories




iPad Suppliers

JB HiFi

www.jbeducation.com.au/byod

Parent Code: FHSSBYOD2024





Specifications

Device Name	Wi-Fi Model	Cellular (3G)	Storage Sizes
iPad 6 th Generation (2018)	YES	NO	32GB or 128 GB
iPad 7 th Generation (2019)	YES	NO	32GB or 128GB
iPad Air (2019)	YES	NO	64GB or 256GB
iPad 8 th Generation (2020)	YES	NO	32GB or 128GB
iPad 9 th Generation (2021)	YES	NO	64GB or 256GB
iPad 9 th Generation (2022)	YES	NO	64GB or 256GB
iPad 10 th Generation (2023)	YES	NO	64GB or 256GB



Specifications

iPad size

- Standard iPad (or Pro)
- Mini iPads not beneficial



iPad Pro







iPad Air

Starting at \$499





iPad

Starting at \$329



iPad mini

Starting at \$399



Ongoing Support

- Minor troubleshooting issues visit school website
- PowerPoint available on how to set up the iPad eLearning tab on the school website
- Student can also work with teacher for minor troubleshooting issues
- School technician will address connectivity problem if unable to be resolved
- Major technical issues with device must always be taken to Apple Store.



Who is Responsible?

Parent responsibilities

- Purchase
- Protection
- Apps management
- Home use

Student responsibilities

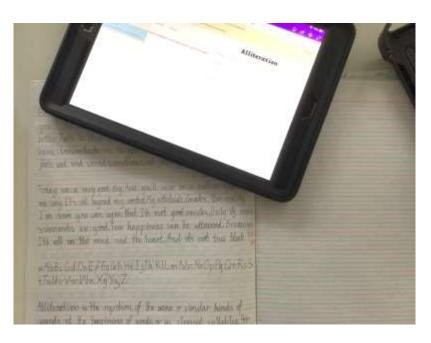
- School expectations
- Bringing iPads charged to class

School responsibilities

- Pedagogy with contemporary tools
- School expectations
- Internet filtering







Handwriting

• Explicit teaching of handwriting continues

Percentage of use each day

- Best tool for the learning task
- Balance in all learning activities



Why an iPad?

- Weight
- Cost
- Ease of use
- Reliability
- Availability of apps
- Consistency across school







iPad Costs

- Initial outlay.
- Tool used for 4 primary school years.
- Buy the newest device you can afford.

Pre-owned devices

are fine if they meet minimum requirements.



iPads at Home

- Parent decision
- Screen time app
- Gaming apps





Accessories

- Cases essential most robust case you can afford
- Glass screen protector essential
- Headphones essential correct jack with no mic
- Keyboards preferred but not essential
- Apple Pencil/generic stylus preferred but not essential









